

How technology is enhancing audit quality

Nick Frost KPMG - Head of Technology & Innovation

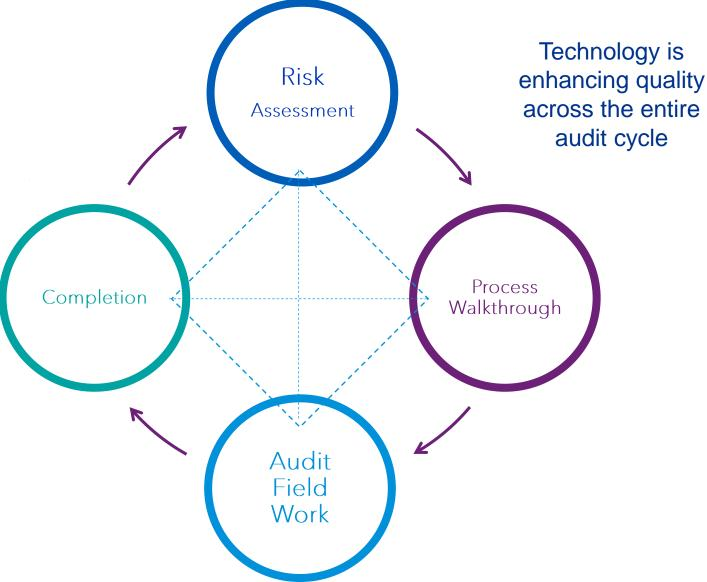


Agenda

- 1 Annual Audit Cycle
- 2 Risk Assessment
- 3 Process Walkthrough
- 4 Audit Fieldwork Transactions
- 5 Audit Fieldwork Judgements Asset impairment
- 6 Audit Fieldwork Judgements Loan assessments
- Completion
- 8 Challenges & the future



Annual Audit Cycle

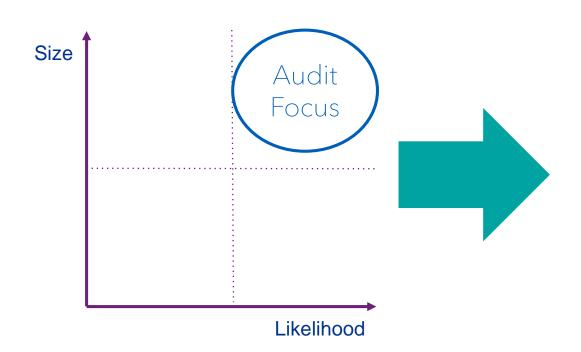


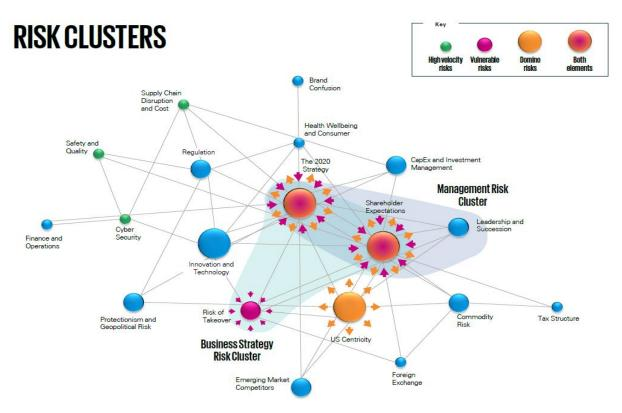


Risk Assessment

Old world risk assessment

Tech Enabled - Dynamic Risk Assessment




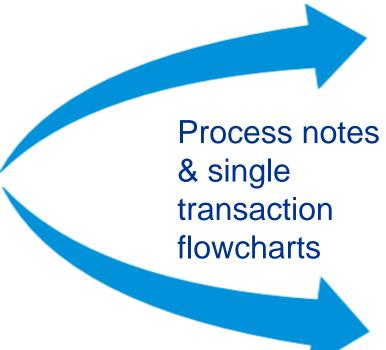




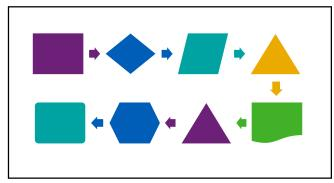
Process walkthrough - old style

Old world – manual process walkthroughs





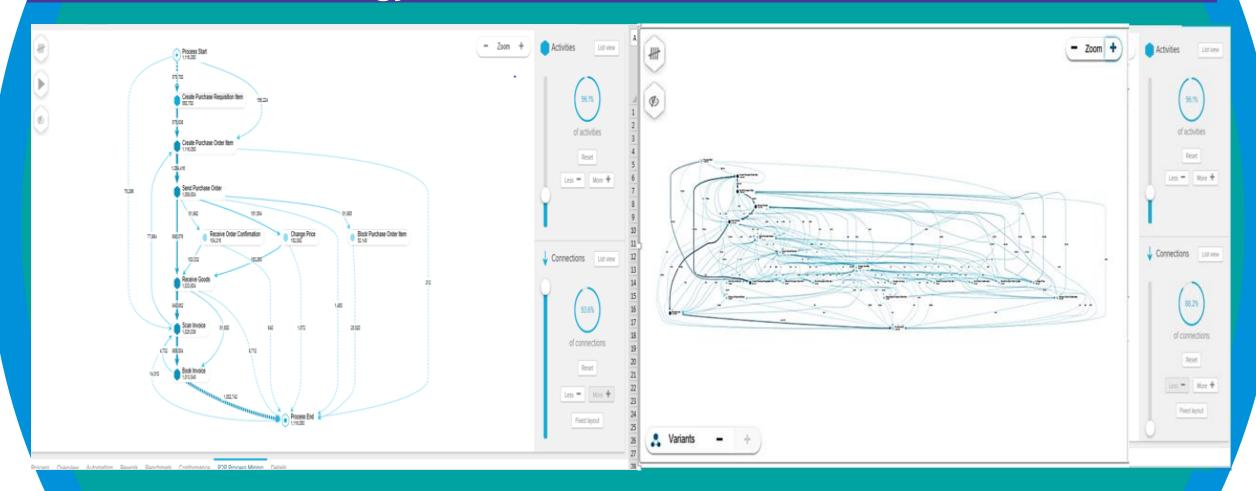






Process Walkthrough - Technology Enabled

Technology enabled – automated transaction flows

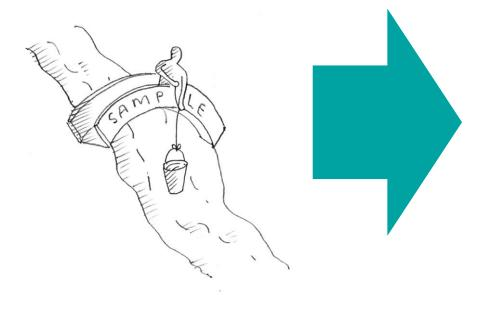




Audit Fieldwork - Transactions testing

Old world

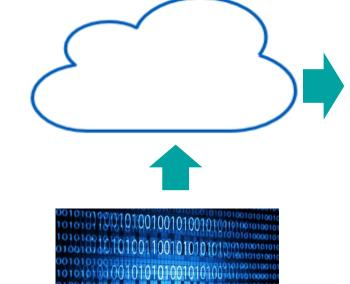
SAMPLE TESTS



Technology Enabled

100% AUTOMATED AUDIT TESTS

- Sales three-way matching
- Purchases three-way matching
- Revenue to cash receipt matching
- Revenue cut-off testing
- Sales/Purchases Process segregation of duties testing
- Purchase & sales approval/credit limits testing
- Fixed Asset sub ledger testing
- Inventory sub ledger testing





Audit Fieldwork – Judgements

Asset Impairment - Assessing discounted cash flows

Old world

- Sensitivity table using spreadsheets
- Limited insight & challenge
- Manual

Growth Discount rate	6%	7%	8%
3%	X	X	X
4%	✓	X	X
5%	✓	√	\checkmark



Technology Enabled

- Algorithms providing unlimited scenarios analysis
- Probability assessed predictions for valuation scenarios
- Higher quality of insight, debate & challenge





Audit Field Work – Judgements Commercial mortgage Ioan assessment

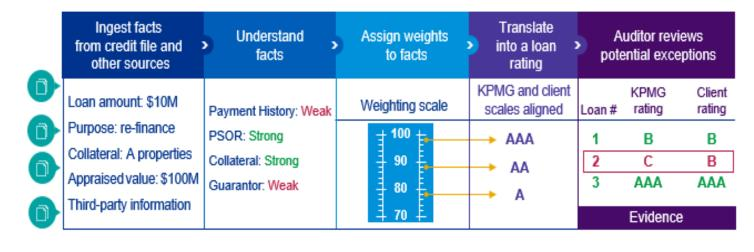
Old world

- Detailed sample based testing
- Manual reviews of (limited) documentation
- Contingent upon auditor knowledge



Technology Enabled

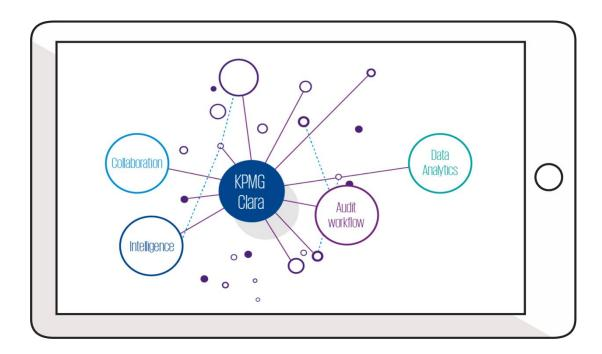
- Artificial intelligence driven assessment
- 100% population
- Uses multiple information sources






Completion Technology enabled reporting and interactive visualisation

- Client interactive KPMG Clara platform
- Client interactive dashboards of analytics
- KPMG Clara operates for the entire audit cycle

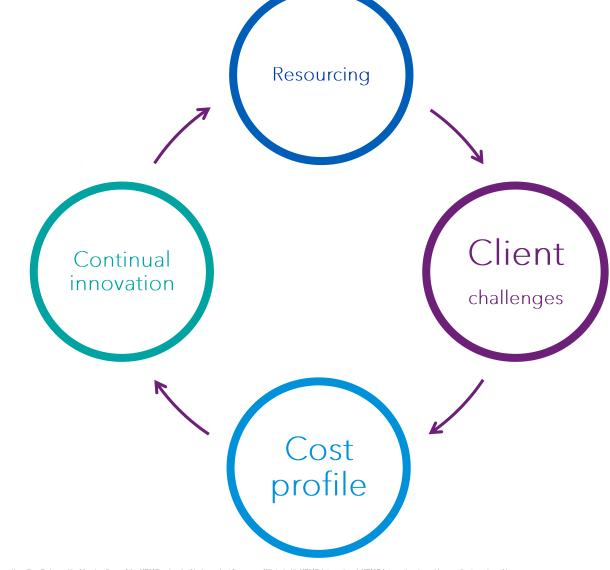










Challenges & the future








Challenges & the future







Further references

Video based references

- Audit of 2023 video:
 https://home.kpmg.com/uk/en/home/insights/2017/10/kpmg-clara-dynamic-audit-technology.html
- KPMG Clara video a platform based audit:
 https://home.kpmg.com/uk/en/home/insights/2017/06/kpmgclara-video.html

Reading:

- Audit's new focus: https://home.kpmg.com/uk/en/home/insights/2016/09/audits-new-focus.html
- Technology will improve audit quality but not eliminate all the risks:
 https://home.kpmg.com/uk/en/home/insights/2016/09/da-wont-eliminate-the-risks-that-cause-audit-failure.html
- D&A allows a greater focus on risk & strategy:

https://home.kpmg.com/uk/en/home/insights/2016/09/da-allows-greater-focus-on-risk-and-strategy.html

